# Rethinking Virtual Network Embedding: Substrate Support for Path Splitting and Migration

Minlan Yu, Yung Yi, Jennifer Rexford, Mung Chiang Princeton University Princeton, NJ {minlanyu,yyi,jrex,chiangm}@princeton.edu

### ABSTRACT

Network virtualization is a powerful way to run multiple architectures or experiments simultaneously on a shared infrastructure. However, making efficient use of the underlying resources requires effective techniques for virtual network embedding-mapping each virtual network to specific nodes and links in the substrate network. Since the general embedding problem is computationally intractable, past research restricted the problem space to allow efficient solutions, or focused on designing heuristic algorithms. In this paper, we advocate a different approach: rethinking the design of the substrate network to enable simpler embedding algorithms and more efficient use of resources, without restricting the problem space. In particular, we simplify virtual link embedding by: i) allowing the substrate network to split a virtual link over *multiple* substrate paths and ii) employing path migration to periodically re-optimize the utilization of the substrate network. We also explore node-mapping algorithms that are *customized* to common classes of virtualnetwork topologies. Our simulation experiments show that path splitting, path migration, and customized embedding algorithms enable a substrate network to satisfy a much larger mix of virtual networks.

### **Categories and Subject Descriptors**

C.2.5 [Computer-Communication Networks]: Local and Wide-Area Networks; G.1.6 [Numerical Analysis]: Optimization

### **General Terms**

Algorithms; Design

### Keywords

Virtual Network Embedding; Path Splitting; Path Migration; Network Virtualization; Optimization

## 1. INTRODUCTION

Network virtualization has emerged as a powerful way to allow multiple network architectures, each customized to a particular application or user community, to run on a common substrate. For example, virtualization can enable multiple researchers to evaluate new network protocols simultaneously on a shared experimental facility [3, 7, 2, 10]. In addition, network virtualization could serve as the foundation of a future Internet that allows multiple service providers to offer customized end-to-end services over a common physical infrastructure [14, 27]. For example, Voice over IP (VoIP) could run on a virtual network that provides predictable performance (by allocating dedicated resources and employing routing protocols that ensure fast recovery from equipment failures), whereas online banking could run on a virtual network that provides security guarantees (through self-certifying addresses and secure routing protocols).

Making efficient use of the substrate resources requires effective techniques for *virtual network (VN) embedding* mapping a new virtual network, with constraints on the virtual nodes and links, on to specific physical nodes and links in the substrate network. However, the VN embedding problem is extremely challenging, for four main practical reasons:

*Node and link constraints.* Each VN request has resource constraints, such as processing resources on the nodes and bandwidth resources on the links, that the embedding must satisfy. For example, to run a controlled experiment, a researcher may need 1 GHz of CPU for each virtual node and 10 Mbps for each virtual link. In addition, the VN may impose additional constraints on node location or link propagation delay. For example, a commercial gaming service may need virtual nodes in several major cities, as well as virtual links with propagation delays less than 50 msec. The combination of node and link constraints make the embedding problem computationally difficult to solve.

Admission control. Since the substrate resources are limited, some VN requests must be rejected or postponed to avoid violating the resource guarantees for existing virtual networks. That is, the substrate must reserve node and link resources, and perform admission control on new requests to ensure that sufficient resources are available. For example, a virtual network that requires 1 GHz of CPU for each virtual node may be rejected if no physical nodes have enough unallocated processing capacity. Once accepted, the virtual networks receive their guaranteed resources through scheduling techniques for sharing the node and link resources.

**Online requests.** The VN requests are not known in advance, and may arrive dynamically and stay in the network for an arbitrary period of time before departing. For example, a researcher may start a new experiment at any time, to run for some duration based on the needs of the experiment. Similarly, a service provider may deploy a new service at any time, and continue supporting the service indefinitely, possibly discontinuing the service when it is no longer profitable. To be practical, the embedding algorithm must handle VN requests as they arrive, rather than handling a large collection of requests at once. Online problems are typically much

more difficult to solve, because the embedding algorithm has little (if any) visibility into the future request arrivals.

Diverse topologies. The virtual networks may have diverse topologies. For example, researchers may run experiments under a variety of topologies to explore how their protocol performs in different settings. Also, a service provider may tailor the virtual-network topology to the application, such as a hub-and-spoke to provide customers with access to a centralized server, or a tree to distribute streaming video to a group of receivers. Although virtual networks may have a wide variety of structures, certain kinds of topologies—such as a hub-and-spoke or a tree—may be especially common in practice. Handling arbitrary topologies, while efficiently supporting the most common topologies, introduces an additional challenge for the embedding algorithm.

These four properties make the VN embedding problem very difficult. In fact, the problem is computationally intractable, even if some of these four properties are ignored. Due to the combination of node and link constraints, the VN embedding problem is NP-hard, even in the offline case. (For example, assigning virtual nodes to the substrate network without violating bandwidth constraints can be reduced to the multiway separator problem, which is NP-hard [6].) Even if the locations of the virtual nodes are pre-determined, embedding the virtual links with bandwidth constraints is still NP-hard, as discussed in more detail in Section 3. The online problem is even more difficult to solve. Traditional techniques for solving online problems (e.g., dynamic programming) are impractical here because the properties of incoming VN requests are generally unpredictable and the search space is prohibitively huge when the substrate network is large.

Previous research has addressed these computational challenges by restricting the problem space in one or more dimensions to enable efficient heuristics [31, 13, 23, 26], at the expense of limiting the practical applicability of the solutions. For example, the papers either solve an offline variant of the problem [31, 23], consider only bandwidth constraints [13, 23], or do not perform admission control [31, 23, 13]. In this paper, we take a different approach—we reconsider the capabilities of the underlying substrate network, to make the substrate network more supportive of the VN embedding problem. This allows us to create simpler embedding algorithms that make more efficient use of the substrate resources, without compromising on the four challenges listed above. Since network virtualization is still in its infancy, we believe it is important to explore how to design the substrate to best satisfy its goals.

In particular, we investigate how to simplify the problem of virtual-link embedding by allowing the substrate network to map a virtual link to *multiple* substrate paths with a flexible path-splitting ratio. In addition, for efficient handling of online requests, we allow the substrate to periodically re-optimize the mapping of existing virtual links, either by selecting new underlying paths or adapting the splitting ratios for the existing paths. Flexible path splitting is realizable in practice without disrupting the basic properties of a link—such as predictable bandwidth, propagation delay, and in-order packet delivery, as discussed in more detail in Section 3.3. Flexible path splitting allows us to map virtual links to the substrate in polynomial time, while making much more efficient use of substrate bandwidth and increasing robustness to substrate failures. This feature allows us

#### Table 1: Notations of VN Embedding Problem

Substrate network
Nodes of substrate network
Links of substrate network
Node attribute of substrate network
Link attribute of substrate network
Paths on substrate network
Virtual network
Nodes of virtual network
Links of virtual network
Node constraint of substrate network
Link constraint of substrate network
Resources allocated for virtual network nodes
Resources allocated for virtual network links

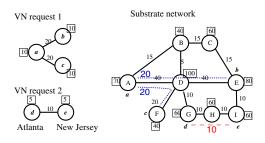


Figure 1: An example of VN embedding

to satisfy the first three of the four challenges listed above. To address the fourth challenge, we introduce customized node-embedding algorithms for common topologies like a hub-and-spoke.

The remainder of this paper is organized as follows. In Section 2, we define the VN embedding problem and present a simple embedding algorithm that does not assume any special capabilities from the substrate. This algorithm is similar to the techniques proposed in previous research, extended to support admission control and online requests. The algorithm serves as a basis of comparison for our new algorithm for substrates that support path splitting and migration, as discussed in Section 3. Section 4 presents simulations that evaluate our algorithm and quantify the benefits of a more flexible substrate. In Section 5, we present our customized node-embedding algorithm for hub-and-spoke topologies, and promising initial simulation results. Section 6 compares our algorithms with related work, and Section 7 concludes the paper.

### 2. VIRTUAL NETWORK EMBEDDING

In this section, we first describe the general VN embedding problem. Then, we present an original solution to this problem without assuming that the substrate can split a virtual link over multiple underlying paths.

#### 2.1 Virtual Network Embedding Problem

**Substrate network.** We denote the substrate network by an undirected graph  $G^s = (N^s, L^s, A_N^s, A_L^s)$ , where  $N^s$  and  $L^s$  refer to the set of nodes and links, respectively. We use superscript to refer to substrate or virtual network, and use subscript to refer to nodes or links, unless otherwise specified. Substrate nodes and links are associated with their attributes, denoted by  $A_N^s$  and  $A_L^s$ , respectively. In this paper, we consider CPU capacity and location for node attributes, and bandwidth capacity for link attributes. We also denote by  $\mathcal{P}^s$  the set of all loop-free paths in the substrate network.

The right side of Figure 1 shows a substrate network. The numbers near the links represent available bandwidths and the numbers in rectangles are the available CPU resources at the nodes.

**Virtual network request.** We denote by an undirected graph  $G^v = (N^v, L^v, C_N^v, C_L^v)$  a virtual network request. A VN request typically has link and node constraints that are specified in terms of attributes of the substrate network. We denote by  $C_L^v$  and  $C_N^v$  the set of link and node constraints, respectively. Figure 1 depicts two VN requests: the VN request 1 requires the bandwidth 20 over the links (a, b) and (a, c), and the CPU resource 10 at all nodes, a, b, and c; the VN request 2 is: "connect two nodes  $d, e \in N^v$  with constraints that node d should be in Atlanta (where substrate nodes D and G are located), and node e should be in New Jersey (where substrate nodes E and I are located), with ten units of bandwidth on the virtual link between them."

**VN embedding.** A virtual network embedding for a VN request is defined as a mapping  $\mathcal{M}$  from  $G^v$  to a subset of  $G^s$ , such that the constraints in  $G^v$  are satisfied, i.e.,

$$\mathcal{M}: G^{v} \mapsto (N', \mathcal{P}', R_N, R_L),$$

where  $N' \subset N^s$  and  $\mathcal{P}' \subset \mathcal{P}^s$ , and  $R_N$  and  $R_L$  are the node and link resources allocated for the VN requests. The VN network embedding can be naturally decomposed into node and link mapping as follows:

Node Mapping:	$\mathcal{M}^N: (N^v, C^v_N) \mapsto (N', R_N),$
Link Mapping:	$\mathcal{M}^L : (L^v, C_L^v) \mapsto (\mathcal{P}', R_L).$

The right side of Figure 1 shows the VN embedding solutions for the two VN requests. For example, the nodes a, b, and c in VN request 1 are mapped to the substrate nodes A, E, and F, and the virtual links (a, b) and (a, c) are mapped to the substrate paths (A,D,E) and (A,D,F) with the CPU and bandwidth constraints all satisfied. A similar mapping occurs for VN request 2.

**Objectives.** Our main interest is to propose an efficient embedding algorithm for the online problem, where VN requests arrive and depart over time. From the substrate network provider's point of view, a natural objective of an online embedding algorithm would be to maximize the *revenue*. We introduce the notion of *revenue* that corresponds to the economic benefit of accepting VN requests. We denote by  $R(G^v(t))$  the revenue of serving the VN requests at time t. Then, our objective is to maximize the long-term average revenue, given by the following:

$$\lim_{T \to \infty} \frac{\sum_{t=0}^{T} R(G^{v}(t))}{T}.$$
 (1)

The revenue can be defined in various ways according to economic models. In this paper, we focus on bandwidth and CPU as the main substrate network resources. Then, a natural choice of the revenue for a VN request would be the weighted sum of revenues for bandwidth and CPU, each of which is proportional to the amount of the requested resources. Similar to the work in [31], we introduce a tunable weight  $\alpha$  that allows the substrate provider to strike

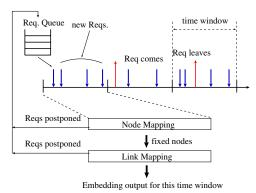


Figure 2: The baseline algorithm overview

a balance between the relative costs of the two classes of resources.

Thus, for a VN request  $G^v$ , we define its revenue  $R(G^v(t))$ at any particular time t that the virtual network  $G^v$  is running as:

$$R(G^{v}(t)) = \sum_{l^{v} \in L^{v}} \operatorname{bw}(l^{v}) + \alpha \sum_{n^{v} \in N^{v}} \operatorname{CPU}(n^{v}), \qquad (2)$$

where  $bw(l^v)$  and  $CPU(n^v)$  are the bandwidth and CPUrequirements for the virtual link  $l^v$  and the virtual node  $n^v$ , respectively. We note that the bandwidth revenue (i.e., the first term in Equation (2)) is not affected by the substrate paths that the virtual links are mapped to, in particular, physical distance or the number of hops of the mapped paths. This seems to be reasonable, since VN requests only care about the satisfiability of their constraints in the substrate network and will not pay for longer distance.

To achieve the goal in Equation (1), it is crucial to embed incoming VN requests efficiently, such that the substrate resource is minimally occupied. This is because an inefficient embedding of a virtual network at time t may restrict the substrate's ability to accept future requests. Section 4.2 shows the relationship of revenue and efficiency.

#### 2.2 Baseline VN Embedding Algorithm

In this subsection, we propose a simple embedding algorithm that does not exploit any special capabilities from the substrate network. The algorithm is motivated by the techniques proposed in related work (e.g., [31, 26]) with extensions to perform *admission control* and handle *online requests*. Figure 2 depicts our algorithm.

Our algorithm collects a group of incoming requests during a *time window* and then tries to allocate substrate resources to satisfy the constraints required by the requests. Some requests may be deferred due to lack of bandwidth or CPU resources in the substrate network, and returned to the *request queue*. The requests in the queue are dropped if they cannot be served within some *delay*, which, specified by a request, corresponds to the time that a request is willing to wait. The requests in the request queue are processed again in the subsequent time windows.

We process all VN requests arriving within the time window as well as in the request queue, in decreasing order of their revenues. We map virtual nodes onto the substrate for all the considered VN requests, and then map the virtual links for the requests that successfully finish the node mapping stage. An alternative way, which we do not choose, Algorithm 1 Greedy Node Mapping Algorithm

Step 1 Sc	ort the requests	according to	their revenues.
-----------	------------------	--------------	-----------------

- ${\bf Step \ 2} \ {\rm If \ no \ requests \ left, \ stop.}$
- ${\bf Step}~{\bf 3}~{\rm Take}$  one request with the largest revenue.
- **Step 4** Find the subset S of substrate nodes that satisfy <u>restrictions</u> and <u>available CPU capacity</u> (larger than that specified by the request.) If  $S == \emptyset$ , store this request in the queue, and GOTO **Step 2**.
- **Step 5** For each virtual node, find the substrate node in S with the <u>"maximum available resources" H (defined in Equation (3)), and GOTO **Step 2**.</u>

is to map the nodes and links of one request first, before mapping the other requests. In the baseline VN embedding algorithm, both methods produce similar mapping results, but our method is more efficient because of batch processing in the node/link mapping stage.

The optimal embedding algorithm is computationally intractable as discussed in Section 1. Our baseline VN embedding algorithm heuristically tries to achieve the goal in Equation (1) over each time window. Indeed, the algorithm contributes to instantaneous revenue maximization by giving higher priority to the requests with more revenue and accepting as many requests as possible in the node mapping. Additionally, the algorithm tends to make efficient utilization of the substrate bandwidth resources by mapping virtual links to shortest paths in the substrate network, leaving more resources for future requests.

### 2.2.1 Node Mapping Algorithm

We employ a "greedy" node mapping algorithm, since it is computationally too expensive to employ other strategies, such as iterative methods [23] and simulated annealing [13, 20]. The motivation of the greedy algorithm is to map the virtual nodes to the substrate nodes with the *maximum* substrate resources so as to minimize the use of the resources at the bottleneck nodes/links [31]. This is beneficial to future requests which require specific substrate nodes with scarce resources.

In our algorithm, we collect all outstanding requests, and then map all the virtual nodes in these requests to the substrate nodes. VN requests sometimes impose some *restrictions* on their nodes. The examples of node restrictions include geographic location and special functionality at the substrate node. These node restrictions are quite common in practice, e.g., servers near their customers in content-delivery service, programmable routers, and a node with Internet-2 network connectivity. Requests with restrictions reduce the search space for placing the virtual nodes (**Step 4**). For example, location-specific requests usually limit their virtual nodes to particular geographic regions.

Then, we keep track of the available node/link resources of the substrate network. Note that for a substrate node  $n^s \in N^s$ , we do not use  $\text{CPU}(n^s)$  alone as the metric of available resource, because we not only want to make sure that there is enough CPU capacity available, but also consider bandwidth capacity to prepare for the subsequent link mapping stage. Therefore, we define the amount of available resources for a substrate node  $n^s$  by:

$$H(n^{s}) = \operatorname{CPU}(n^{s}) \sum_{l^{s} \in L(n^{s})} \operatorname{bw}(l^{s}),$$
(3)

where  $L(n^s)$  is the set of all adjacent substrate links of  $n^s$ ,

Algorithm 2 Link Mapping Algorithm

- Step 1 Sort the requests that successfully completed the node-mapping stage by their revenues.
- ${\bf Step} \ {\bf 2} \ {\rm If no \ requests \ left, \ stop.}$
- Step 3 Take one request with the largest revenue.
- **Step 4** For each virtual link of the request, we search the k-shortest paths for increasing k, and stop the search if we can find one with enough bandwidth capacity.
- Step 5 If fail in Step 3 for some virtual link, then defer this request, and store it in the request queue.

Step 6 GOTO Step 2.

 $\operatorname{CPU}(n^s)$  is the remaining CPU resource of  $n^s$ , and  $\operatorname{bw}(l^s)$  is the unoccupied bandwidth resource for the substrate link  $l^s$ . The definition in (3) is similar to that in [31] with slight difference that the number of virtual links and nodes are used to measure the resources, not the actual amount of CPU and bandwidth resources. With this definition, for a virtual node, we find the substrate node with the maximum available resources (**Step 5**).

#### 2.2.2 Link Mapping Algorithm

When the substrate nodes are selected for mapping, we map the virtual links to specific substrate links. Finding an optimal mapping from a virtual link to a single substrate path with fixed node mapping reduces to the Unsplittable Flow Problem (UFP), which is NP-hard [21, 22]. Therefore, we use the *k*-shortest path algorithm as an approximation approach in order to minimize bandwidth consumption by the virtual network.

We search the k-shortest paths for increasing values of k, until we find a path which has enough bandwidth to map the corresponding virtual link. Our k-shortest-path linkmapping algorithm can be solved in  $O(M+N \log N+k)$  time in a substrate network with N nodes and M links [12]. Both for computational efficiency and efficient use of substrate resources, k should be kept small.

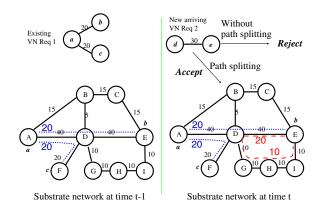
### 3. PATH SPLITTING AND MIGRATION

Restricting each virtual link to a single substrate path makes the link-embedding problem computationally intractable, and the resulting embeddings inefficient. In this section, we first argue that the substrate network should support flexible splitting of virtual links over multiple substrate paths, and present a new link-embedding algorithm that capitalizes on the flexibility. Next, we describe how to periodically re-optimize the mapping of existing virtual links to allow the substrate network to accept more new requests. Finally, we explain how substrate support for path splitting and migration can be implemented in practice.

### 3.1 Path Splitting

#### 3.1.1 Motivation for Flexible Path Splitting

To motivate substrate support for path splitting, consider the example in Figure 3. Initially the substrate network runs a single virtual network with three virtual nodes and two virtual links that each require 20 units of bandwidth. The virtual nodes are mapped to physical nodes A, E, and F, and the two virtual links are mapped to the paths (A,D,E)and (A,D,F), as shown in the lower left part of the figure. Now, suppose a new VN request arrives with a single virtual



#### Figure 3: Illustration of the benefit of path splitting

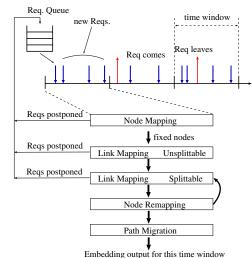
link that requires 30 units of bandwidth. Unfortunately, no one path in the substrate network can accommodate the new request. However, the new VN could be mapped to nodes D and E, if the substrate could allocate 20 units of bandwidth on the path (D, E) and 10 on the path (D, G, H, I, E). That is, directing two-thirds of the traffic over the (D, E) path and one-third over the (D, G, H, I, E) path would allow the substrate to accept the second request.

Path splitting enables better resource utilization by harnessing the small pieces of available bandwidth, allowing the substrate to accept more VN requests. In addition, flexible path splitting makes the link-embedding problem computationally tractable. A virtual link l with some capacity constraint, say  $C_l$ , is mapped into multiple paths in the substrate network, such that the sum of reserved end-toend bandwidth along the multiple paths is equal to  $C_l$ . The division of traffic over the substrate paths is specified as a *splitting ratio*, such as a ratio of 2:1 in the example in Figure 3. Under *flexible* splitting over multiple paths, the link-embedding problem can be reduced to the Multicommodity Flow Problem (MFP) [5], which can be solved in polynomial time.

The benefits of having multiple paths have been established in other contexts, such as load balancing and reliability. In fact, even having just two paths can significantly reduce the maximum load on a network, compared to solutions that limit the traffic flow to a single path [24, 19]. Having multiple paths also enables faster recovery from network failures. For example, if a link or node fails, the network can quickly switch the affected traffic to other paths simply by changing the splitting ratios. In contrast, in a singlepath setting, a failure requires establishing a new end-toend path, leading to a more severe service disruption. Due to the computational, performance, and reliability benefits, we believe flexible path splitting should be a key feature in future virtualized network infrastructures, and the rest of this paper will provide the algorithmic and simulation-based evidence to support this view.

#### 3.1.2 Link Mapping Algorithm with Path Splitting

We describe the link mapping algorithm supporting path splitting to enable efficient solutions in Algorithm 3. In **Step 1**, we first construct linear constraints for the virtual links. For simplicity, consider a request with only one link  $l^v$  with the capacity constraint C, where two end nodes of  $l^v$  are denoted by  $n_1^v$  and  $n_2^v$ . We denote by  $\mathcal{M}^N(n_1^v) = n_1^s$  and  $\mathcal{M}^N(n_2^v) = n_2^s$  the substrate nodes chosen for  $n_1^v$  and  $n_2^v$ ,



Embedding output for and time window

Figure 4: Algorithm for path splitting and migration

respectively, by the node-mapping algorithm in Section 2.2. The pair of substrate nodes  $(n_1^s, n_2^s)$  is a commodity, and finding multiple substrate paths for  $l^v$  is equivalent to finding flows from source  $n_1^s$  to destination  $n_2^s$  in the substrate network with available bandwidth on the substrate links.

Thus, a group of, say r, virtual links generates a group of r commodities. The algorithm tries to find all the paths for r commodities based on the following linear constraints:

$$\forall l^s \in L^s, \quad \sum_{i=1}^r f(c_i, l^s) \le \operatorname{bw}(l^s) \tag{4}$$

where  $f(c_i, l^s)$  is the bandwidth on the substrate link  $l^s$  that we allocate to commodity  $c_i$ , or its corresponding virtual link. After generating the r commodities and the linear constraints, we solve the resulting multicommodity flow problem (Step 2).

Even with flexible path splitting, the MFP problem may not have a feasible solution because one or more substrate links do not have enough available capacity. The algorithm revisits the node-mapping decisions for these virtual links (**Steps 4, 5, and 6**). The failure in the MFP computation implies that one or more substrate links violate the linear constraints in Equation (4). Fortunately, the MFP algorithm can easily output the substrate links that violate the constraint, as well as the extent of the violation. The noderemapping stage focuses its attention on the substrate link with the largest violation (*bottleneck link*), i.e., the  $l^s \in L^s$ with the highest value of  $\sum_{i=1}^r f(c_i, l^s) - \operatorname{bw}(l^s)$ .

We randomly choose one virtual link that is originally mapped to the path including the bottleneck link, and map one end of this virtual link to another substrate node with maximum remaining resource H (defined in Equation (3)), in order to avoid occupying this bottleneck link. The node remapping revisits the node mapping decision for the new requests. However, the remapping process does not change the resource allocation for virtual networks already running in the substrate. We try this node remapping for a predefined number of times  $T_{try}$  and make sure each time we choose a different bottleneck link. If the MFP is still infeasible after  $T_{try}$  trials, we defer the request that requires the most bandwidth on the bottleneck substrate link and return **Algorithm 3** Link Mapping Algorithm for Requests with Path Splitting

- MFP Computation:
- **Step 1** For all requests with splittability, construct linear constraint on the commodities for each substrate link.
- Step 2 Solve MFP (Multicommodity Flow Problem).

Step 3 If feasible, stop.

Node Remapping:

- Step 4 If infeasible, find the "bottleneck" substrate link.
- **Step 5** Randomly choose one virtual link that is originally mapped at the bottleneck link, pick one end of the virtual link and map it to another substrate node with maximum remaining resource H (defined in Equation (3)). Then GOTO **Step 2** with new linear constraints.
- **Step 6** If remapping of virtual nodes for  $T_{try}$  times does not produce a feasible solution, eliminate one of the VN requests having the "largest" impact on infeasibility. Then, construct the linear constrains only with the remaining requests, and GOTO **Step 2**.

it to the request queue, and then try to solve the MFP with the remaining requests again. Larger values of  $T_{try}$  increase the computational overhead but improve the likelihood of finding a successful embedding.

In practice, some virtual networks may have strict requirements that preclude path splitting As such, we envision our algorithm would handle a mix of both kinds of VN requests. As illustrated in Figure 4, we first apply Algorithm 2 for requests that do not allow path splitting, before applying Algorithm 3 for requests that allow path splitting. Unfortunately, node-remapping is difficult to perform for the unsplittable virtual links, since the embedding algorithm processes one virtual link at a time. For the collection of virtual links that fail to find a suitable path, we cannot easily identify the most congested substrate link in a computationally efficient manner. To maintain computational simplicity, we do not consider node-remapping for these requests. In the evaluation, we quantify the benefits of path splitting, with and without the node-remapping step.

### **3.2** Path Migration

To deal with the online nature of the VN embedding problem, we introduce the idea of path migration, i.e., changing the route or splitting ratio of a virtual link. This turns out to be another advantage of allowing multipath in the substrate network.

#### 3.2.1 Motivation for Path Migration

Since VN requests arrive and depart over time, the substrate network can easily drift into an inefficient configuration, where resources are increasingly fragmented, forcing the substrate to reject future requests or route new virtual links over more expensive (longer) paths. Theoretically, one could try to address these challenges with predictive models of future requests, coupled with mathematical techniques like dynamic programming. However, the arrival and departure of requests is unpredictable and the underlying search space is too large for dynamic programming to be practical. Instead, we argue the substrate network should be able to "rebalance" the mapping of virtual networks to make more efficient use of the substrate resources and to maximize the

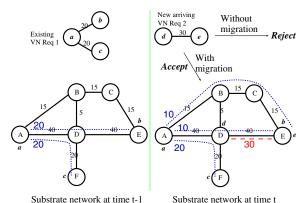


Figure 5: Illustration of the benefit of migration

chance of accepting future requests. In particular, the ability to migrate virtual links to different substrate paths—while keeping the node mapping intact—can further improve the substrate's ability to accept future requests.

To motivate substrate support for path migration, consider the example in Figure 5. Initially the substrate networks runs a single virtual network with three nodes (mapped to physical nodes A, E, and F) and two virtual links that each require 20 units of bandwidth (mapped to the paths (A,D,E) and (A,D,F)). Now, suppose a new VN request arrives with a single virtual link that requires 30 units of bandwidth. Unfortunately, no pair of nodes in the substrate network can accommodate the new request, even if path splitting is permitted. For example, in the left side of Figure 5, nodes D and E have a path (D,E) with 20 units of bandwidth, a path (D,B,C,E) with 5 units of bandwidth, and a path (D, A, B, C, E) with 0 units of bandwidthnot enough to support a virtual link requiring 30 units of bandwidth. However, migrating some of the traffic for the first virtual network to a different path would enable the substrate to accept the new request. In particular, the substrate could carry half of the traffic for virtual link (a,b) on a new path (A, B, C, E) to free up additional capacity on the substrate link (D, E). Then, the second virtual network can have link (d,e) mapped to substrate path (D,E).

### 3.2.2 Migration Algorithm

In the migration algorithm described in Algorithm 4, we fix the node mapping of the virtual networks already running on the substrate. We perform path migration by rerunning the link-mapping algorithm with requests that allow path splitting (Algorithm 3). Path migration is performed by either changing the splitting ratios for the existing paths or selecting new underlying paths.

If only adjusting the splitting ratios is allowable rather than setting up any new paths, we have to make sure that the flows coming from a commodity only traverse the substrate paths originally taken in the link mapping stage. Thus, we add the following linear constraints to the constraints in Equation (4) (Step 2):

$$f(c_i, l^s) = 0, \quad \forall l^s \in L^s, \forall c_i, l^s \notin P^s(c_i), \tag{5}$$

where  $P^{s}(c_{i})$  is the set of original substrate paths the virtual link (or corresponding commodity  $c_{i}$ ) was mapped to. Then we solve the MFP problem again with the new constraints of both Equations (4) and (5). If we are allowed to select

#### Algorithm 4 Path Migration Algorithm

For all the served requests,

- **Step 1** Select the request set S whose durations are larger than a threshold  $T_{dur}$ .
- Step 2 If only changing splitting ratio is allowed, add linear constraints (Equation (5)), so that each virtual link is forced to be mapped to the paths it originally take in the link mapping step. If setting up new path is also allowed, skip this step.
- Step 3 Rerun the link mapping algorithm with path splitting, and migrate the related paths.

new underlying paths, we rerun the link-mapping algorithm with only the constraints in Equation (4).

Path migration allows us to (periodically) treat the online embedding problem as an offline problem, to capitalize on the efficiency gains that are possible when handling a large collection of requests together. As such, we expect the benefits of path migration to be highest when the *time window* (for grouping requests) is small, and less significant as the window grows larger.

In practice, migrating paths introduces overhead to establish new paths, switch the traffic onto the new paths, and tear down the old paths. As such, the benefits of path migration should be weighed against the overheads. To illustrate this, we expect that VN requests would be quite diverse in their durations, which corresponds to their running time in the substrate network, ranging from a few months to several hours. As an example, a content distribution network like Akamai [1] may run infinitely, whereas an impromptu conference or video game may last for a few hours. The algorithm should not migrate short-lived virtual networks that are likely to exit the system soon after the migration completes. Thus, our algorithm only considers the requests whose durations are larger than some threshold  $T_{dur}$  (Step 1). Fortunately, migrating long-running virtual networks should offer ample benefits in practice, since many shortlived virtual networks will come and go while they run. Virtual-network requests would indicate their likely duration, or we can infer that a virtual network that has run for a long time is likely to continue running for a long time, analogous to previous research on migration in the context of job scheduling [17].

### **3.3 Implementation Issues**

Path splitting can be implemented in the substrate network without significant overhead. When the virtual node directs a packet over the virtual link, the substrate sends the packet over one of the paths based on the target splitting ratio. Path splitting may cause out-of-order packet delivery. Some virtual networks do not care about out-of-order packets; or they can reorder the out-of-order packets by themselves, e.g. those applications with only UDP flows. We can also make the virtual networks oblivious to the traffic splitting by preventing the disruptions of out-of-order packets in the substrate, e.g., using hash-based splitting.

Out-of-order delivery is a primary concern for packets in the same flow—a group of packets between the same end hosts or part of the same transport-level connection. Hashbased splitting prevents out-of-order delivery by directing all packets from the same flow to the same path. The substrate router first divides the hash space into weighted partitions that each correspond to one substrate path. Then, we apply hashing to the packets based on their header bits and forward the packets to the corresponding substrate path. This hash-based scheme is efficient and, in fact, is widely used in IP networks to split traffic evenly over equal-cost multipath [15, 8]. For those non-IP packets, the virtual network would need to tell the substrate which bits in the header indicate packets in the same flow, so that the hashing can be based on those fields. There are also techniques for more generalized, enhanced multipath routing to realize path splitting, see e.g., [18].

Path migration is closely related to path splitting, and is easily implemented either by selecting new underlying paths or adapting the splitting ratios for the existing paths. In addition, path migration will not cause significant service disruptions for two reasons: (i) we only need a slight change of flow splitting ratio for the already-existing paths; (ii) we can create the new path in advance before moving the traffic to avoid service disruption. The substrate router can use *consistent hashing* to minimize the fraction of flows that must change paths when the splitting ratio changes or new paths are created [9]. Therefore, path migration should not unduly influence the performance experienced by the virtual network.

In our current work, we have focused on path migration while keeping the node-mapping intact, to minimize the disruption experienced by the virtual networks. However, in ongoing work we plan to explore node migration to provide even greater flexibility in handling new VN requests. We believe node migration should be feasible for several reasons. First, long-running services usually have their own maintenance windows, where they drain traffic off a server to upgrade the software. These maintenance windows can be used for node migration. Second, with ample warning and prior planning, we can minimize the negative effects of node migration on an ongoing service. Node migration can be done quite quickly in practice, e.g., within a few seconds [29], and the virtual node can continue running in the old location until the migration completes.

### 4. PERFORMANCE EVALUATION

In this section, we first describe the performance evaluation environment, and then present our main evaluation results. Our evaluation focuses primarily on quantifying the benefits of substrate support for flexible path splitting and migration in the VN embedding problem.

### 4.1 Evaluation Environment

We implemented a VN embedding simulator (publicly available at [4]) to evaluate our embedding algorithm and the advantages of path splitting and migration.

The actual characteristics of substrate and virtual networks are not well understood since network virtualization is still an open field. Therefore, we use synthetic networks to study the trends and quantify the benefits of path splitting and migration.

**Substrate network.** We use the GT-ITM tool [30] to generate a substrate network topology. The GT-ITM tool has been popularly used in research that requires practical network topology generation. The substrate network is configured to have 100 nodes and around 500 links, a scale that corresponds to a medium-sized ISP The CPU resources at nodes and the link bandwidths at links follow a uniform distribution from 0 to 100 units.

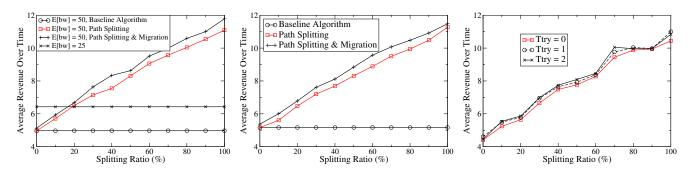


Figure 6: Revenue changes with Figure 7: Revenue changes with Figure 8: RPS(%) (E[CPU]:0, DELAY:3,  $T_{try}:1)$ 

α:0, RPS(%) (E[BW]:50, E[CPU]:0, DELAY:6, Remapping (E[BW]:50, E[CPU]:0, DE- $\alpha:0, T_{try}:1)$ 

Influence of Node LAY:3,  $\alpha$ :0)

Virtual network request. In one VN request, the number of VN nodes is randomly determined by a uniform distribution between 2 and 10 in Figures 6–12, following a similar setup to previous work [31]. We also test larger requests whose number of are chosen uniformly between 2 and 20 in Figure 11.

Each pair of virtual nodes are randomly connected with probability 0.5. This means that for a *n*-node virtual network, we have n(n-1)/4 links on average. The arrivals of VN requests are modeled by a Poisson process with mean five requests per time window. The duration of the requests follows an exponential distribution with 10 time windows on average. We run all of our simulations for 500 time windows, which corresponds to about 2500 requests on average in one instance of simulation.

The parameters and their symbols that we vary in all our simulations are summarized in the following table:

E[CPU]	average CPU requirement on a virtual node
E[BW]	average bandwidth requirement on a virtual link
RPS(%)	percentage of the requests allowing path splitting
DELAY	time a request is willing to wait (see Section 2.2)
$\alpha$	weight constant in revenue function (Equation $(2)$ )
$T_{try}$	number of rounds in node remapping

Comparison method. Comparing our algorithm with previous work is difficult because these earlier embedding algorithms do not start with the same problem formulation. They do not handle one or more of the first three challenges in Section 1 (i.e., combined node and link constraints, admission control, or online requests). Instead, we use the algorithm in Section 2.2, which embodies many of the key ideas from prior work, as a baseline for comparison.

#### 4.2 **Evaluation Results**

Our evaluation results quantify the benefits of path splitting and migration in various environments. We present our simulation results by summarizing the key observations.

(1) More requests allowing path splitting leads to larger revenues, which is further improved by path migration. Figures 6 shows the long-term average revenue with increasing percentages of the requests permitting path splitting for different average link bandwidth requirements. In these experiments, we remove the influence of CPU in the constraint and the revenue (i.e., E[CPU]=0 and  $\alpha=0$ ). Each request which cannot be served immediately will wait for

at most 3 time windows in the queue (DELAY=3) and node remapping in Algorithm 3 is tried just once, i.e.,  $T_{try} = 1$ .

In Figure 6, the performance of the baseline algorithm in Section 2 does not depend on RPS(%), since the baseline algorithm maps each virtual link into a single path in the substrate network. However, with more requests allowing path splitting, the substrate network resources are efficiently utilized at current time window, which enables the system to accept more requests, leading to an increase in the average revenue. When all the requests allow path splitting, our algorithm achieves about 120% revenue increase over the baseline algorithm. Even with half of the requests permitting path splitting, we still gain about 65% revenue increase.

Figure 6 also shows that path migration further increases the revenue. For example, when RPS(%)=100, our algorithm with path migration achieves additional 15% revenue increase over the algorithm only with path splitting. This implies that path splitting is a dominant factor in the revenue increase, and path migration further builds on path splitting to adapt to the online VN embedding problem more flexibly. More benefits are expected to be obtained by node migration, at the expense of more service disruption.

When the bandwidth requirement is low (E[BW]=25) and substrate resources are ample, we can accept all the requests for both algorithms. Naturally, the revenue remains the same, whether the requests allow path splitting or not. We will show later in Figure 12 that in this case, our algorithm reduces cost more than the baseline algorithm. Note that in Figure 6, the revenues differ when E = 25 and E = 50due to its dependence on the amount of required (average) bandwidth in the requests.

(2) Path splitting still increases revenue when CPU requirements are considered. Figure 9 shows the longterm revenues with both CPU and bandwidth requirements, where the average CPU requirement is set to be 25 and other parameters are the same as those in Figure 6.

We observe a similar increase in revenue from path splitting. We achieve more than 100% revenue increase over the baseline algorithm, when RPS(%)=100; and about 50% when RPS(%)=50. However, the benefits from migration are less dramatic. This is due to the fact that we only employ path migration, which does not offer any benefits when the node CPU resource is the bottleneck. Note that revenue increase with the CPU requirement is less than that without the CPU requirement. This is anticipated, because when

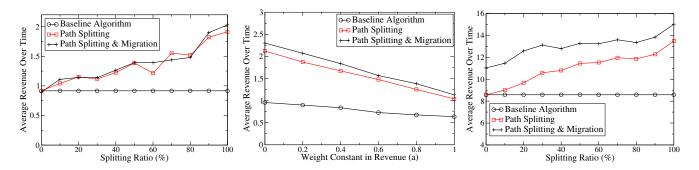


Figure 9: Effect of CPU require- Figure 10: Effect of  $\alpha$  (RPS(%):100, Figure 11: Effect of larger virtual ment (E[BW]:50, E[CPU]:25, DELAY:3, E[BW]:50, E[CPU]:25, DELAY:3, T<sub>try</sub>:1)  $\alpha:0, T_{try}:1)$ 

networks (nodes:2-20, E[BW]:25,  $E[CPU]:0, \alpha:0, T_{try}:1)$ 

CPU requirements tends to reduce the number of accepted requests.

To further evaluate effects of CPU resource constraints, in Figure 10, we have tested different weight constants  $\alpha$  in the revenue definition (Equation (2)) while keeping all the other parameters the same. The benefits of path splitting over the baseline algorithm decrease as  $\alpha$  increases, since path splitting and migration only improve the bandwidth resource utilization in the link mapping stage. For example, when CPU and bandwidth are almost equally evaluated in the revenue function, we achieve more than 100% of revenue increase over the baseline algorithm; when CPU resource becomes the main factor ( $\alpha = 1$ ), our algorithm with path splitting still achieves around 60% more revenue than the baseline algorithm.

(3) Node remapping contributes modestly to revenue increase. Revenue is not significantly influenced by the delay we choose. All previous experiments were made with  $T_{try} = 1$ , i.e., we ran one round of node remapping in Algorithm 3. In Figure 8, we show the result of the path splitting algorithm without node remapping (i.e.,  $T_{try} =$ 0), where the revenue only decreases by 4%. This implies that the revenue increase shown in earlier simulations mainly comes from path splitting itself. With increasing values of  $T_{try}$ , we could achieve more substantial increases in revenue at the expense of computation time, because we must rerun the link mapping stage for  $T_{try}$  times more than the path splitting solution without node remapping.

Figure 7 shows that our benefits of path splitting and migration are not influenced by delay we choose (DELAY=3), since the result for DELAY=6 is similar to Figure 6 where DE-LAY=3. This is because the substrate resources are almost fully used with requests coming and departing over time, so that the deferred requests cannot be accepted even if it waits for more time.

(4) Path splitting and migration can still help improve revenue for larger requests. Figure 11 examines the benefits of path splitting and migration for larger requests, i.e., the number of nodes in each VN request uniformly ranges between 2 and 20. We first keep the total amount of resource requirement the same as that in the earlier experiments. Figure 11 shows that with all the requests allowing path splitting, the revenue increases by 50% with path splitting. This benefit is less than the 120% increase of revenue in Figure 6 with E[BW] = 50. This is due to the fact that without change of total resource requirement, larger requests lead to more links and thus less bandwidth per link. In other experiments when we increase the scale of requests without changing the average bandwidth per link, then we are able to achieve more benefits. We omit this result due to space limitation.

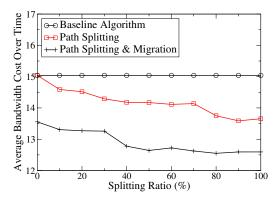


Figure 12: Effect on cost (E[BW]:25, E[CPU]:0, DELAY:3, α:0, T<sub>try</sub>:1)

(5) Without admission control, path splitting and migration reduces cost. In case when the substrate network resources are sufficient, but the number of incoming VN requests per time-window is small, we can probably service all the requests, irrespective of using of path splitting or not, i.e., the long-term revenue achieved will be the same for the baseline algorithm and the algorithm with path splitting. However, the algorithm allowing path splittability saves substrate network resources.

First, we discuss notions of cost to quantify efficiency in resource utilization. The bandwidth cost for a VN request should be defined to reflect the entire amount of bandwidth used to map the request to the physical substrate network. For a single virtual link in the request, it would be natural to use its required bandwidth multiplied by the length of the substrate path that the virtual link is mapped to. With path splitting, we count the bandwidth allocated on each path of the virtual link and sum them up. Thus, we define **Algorithm 5** Customized Node Mapping Algorithm for Requests with Hub-and-spoke

Steps 1, 2, and 3: Same as in Greedy Node Mapping (Algorithm 1).

- Step 4 If the request has hub-and-spoke topology,
  - **4.1** For each *hub* node, find the substrate node with the maximum available resource in *S*.
  - 4.2 For each spoke node, find the shortest path between a substrate node in S and the substrate node mapped to the corresponding hub node.else, apply Step 4 in Greedy Node Mapping.

**Step 5** Same as in Greedy Node Mapping.

the cost of virtual network  $G^v$  by:

$$C_{\mathrm{bw}}(G^{\nu}) = \sum_{l^{\nu} \in L^{\nu}} \sum_{p \in P^{s}(l^{\nu})} \mathrm{hops}(p) \mathrm{bw}(p, l^{\nu}), \tag{6}$$

where  $P^{s}(l^{v})$  is the path(s) the virtual link  $l^{v}$  is mapped on, hops(p) is the number of hops of path p, and bw(p,  $l^{v}$ ) is the amount of bandwidth allocated to that virtual link. Similarly, we define the CPU cost of virtual network  $G^{v}$  by:

$$C_{\rm CPU}(G^v) = \sum_{n^v \in N^v} {\rm CPU}(n^v), \tag{7}$$

where  $\mathrm{CPU}(n^v)$  is the amount of CPU virtual node  $n^v$  requires.

In Figure 12, we have simulated the case where the resource requirement of requests is low (E[BW]=25, E[CPU]=0), where other parameters are the same as before, i.e., (DE-LAY=3,  $\alpha=1$ ,  $T_{try}=1$ ).

We observe that with the increase in percentage of requests permitting path splitting, we reduce the bandwidth cost  $C_{\rm bw}$  over the baseline algorithm by making more efficient use of the network. When RPS(%)=100, we reduce 10% cost than the baseline algorithm. Path migration further reduces the bandwidth cost by 7%. The CPU cost  $C_{\rm CPU}$  remains the same ( $C_{\rm CPU} = 3.1$ ) with the increase of RPS(%), since all the requests are accepted, whether they allow path splitting or not.

#### 5. CUSTOMIZED NODE MAPPING

Although virtual networks may have arbitrary topologies, we expect some classes of topologies to be relatively common, since they meet the needs of the key applications in network virtualization. For example, a hub-and-spoke topology is commonly used to connect multiple sites to a centralized server, e.g., gaming and CDN (Content Distribution Network), and a tree topology is commonly used to distribute content efficiently to a large collection of receivers, e.g. multicast distribution of IPTV.

The popularity of a small set of topological structures can be leveraged for better solutions to the VN embedding problem. In our ongoing work, we present node-mapping techniques that are customized to specific topologies, starting with the simple hub-and-spoke topology.

As an example, we propose a customized node mapping (which is extended from the Greedy Node Mapping in Algorithm 1) with hub-and-spoke topologies, as summarized in Algorithm 5. The customized node mapping algorithm differs from the greedy node mapping in that we choose the substrate nodes differently for hub and spokes nodes. The maximum available resource is allocated only for the hub nodes (Step 4.1), and the spoke nodes are mapped into the substrate nodes that have the *shortest path* to the substrate node hosting the virtual hub node (Step 4.2). This is motivated by the fact that the hub node handles much more traffic than the individual spokes. In Step 4.2, we also achieve significant cost reduction, since cost is generally proportional to the distance (i.e., number of hops), whereas the greedy algorithm allocates large substrate resource to "unimportant nodes" (i.e., the spokes). The wasted resources keep the greedy node mapping algorithm from leaving enough resources available to satisfy the future requests.

We did the evaluation on our customized node mapping algorithm with the requests of hub-and-spoke topologies and compare it with the greedy node mapping. Our preliminary experiments show that that our customized algorithm performs better than the greedy algorithm when the percentage of hub-and-spoke topologies among all the requests increases. By taking advantage of the topology information, our customized algorithm allocates the hub-and-spoke request more efficiently than the greedy algorithm. Thus, our algorithm can allow more requests and achieve a higher average revenue over time. This result is omitted due to page limit. We are currently exploring and evaluating other algorithms that are customized for different common topologies, like trees.

#### 6. RELATED WORK

Previous research has explored how to embed Virtual Private Networks (VPNs) in a shared provider topology [11, 16]. VPNs usually has a standard topology, such as full mesh and hub-and-spoke [25]. The resource constraints in a VPN are typically just bandwidth requirements, specified by a traffic matrix (i.e., the traffic volume for each pair of nodes), rather than node constraints (e.g., processing resources). VN embedding problem is different with VPN design problem in that VN embedding problem must deal with both node and link constraints for arbitrary topology.

Related work on VN embedding addresses the hardness of the problem by *relaxing one or more of the key properties* of the problem. These key properties include (i) whether requests are processed online or not, (ii) whether the requests have link constraints, node constraints, or both, (iii) whether admission control is performed to reject requests when resources are insufficient, and (iv) what virtual topologies are supported.

Several of the previous studies focus on the offline problem, where all VN requests are known in advance. Zhu and Ammar [31] assume that the substrate network resources are unlimited, and aim at achieving load balancing in the substrate network without the need for admission control. The VN-embedding problem for the requests with general topology is solved by subdividing the requests into multiple star topologies to allocate more substrate resource to the center of each decomposed star topology. Our greedy node embedding algorithm (Algorithm 1) is based on the key idea of this paper. Lu and Turner [23] also consider an offline problem for only a *single* virtual network with a backbone-star topology, where their goal is to minimize the cost. They assume that only bandwidth constraints are imposed, and the substrate network resources are unlimited with no admission control needed.

In regard to the online problem, Fan and Ammar [13] consider dynamic topology reconfiguration policies for virtual networks with dynamic communication requirements, but no consideration of the node constraints such as CPU. They also assume that substrate network resources are unlimited to accept all requests (i.e., no admission control) and try to find a strategy to minimize cost. Zhu and Ammar [31] also solve the online problem by recalculating the whole embedding solution periodically. The Assign algorithm [26] used in Emulab testbed considers the online embedding problem with the bandwidth constraint. The node constraint in Emulab is provided as the exclusive use of nodes, i.e., different virtual networks cannot share a substrate node. Admission control is not explicitly addressed in [26], but it can be inferred that emulab rejects a request if the substrate bandwidth/node resources are insufficient. Emulab's PlanetLab portal [28] provides resource allocation service for users to access to PlanetLab testbed. It searches for the PlanetLab nodes with low CPU and memory loads for the users.

Our work considers all the four challenges outlined in Section 1. In particular, we *improve the link mapping algorithm through substrate support for path splitting and migration.* 

#### 7. CONCLUSION

A key problem in the current study of network virtualization, the VN embedding problem, has various constraints that make it computationally intractable. In this paper, rather than significantly restrict the problem space to make the problem tractable, we rethink the VN embedding problem by proposing a more flexible substrate network to better support virtual network embedding. This flexibility includes path splitting and migration. Path splitting (i.e. multipath) has been a recurring theme in many network research topics, and we demonstrate the power of multipath in substrate network for more cost-effective virtual network embedding. From both the theoretical and engineering perspective, we show that allowing substrate path splitting and migration would help us to attain better resource utilization. Through our publicly available simulator, we demonstrate the benefits of these approaches in making the embedding problem computationally easier, and the resulting embeddings more efficient.

#### 8. REFERENCES

- [1] Akamai content distribution network. http://www.akamai.com/.
- [2] GENI. http://www.geni.net/.
- [3] Planetlab. https://www.planet-lab.org/.
- [4] Virtual Network Embedding Simulator.
- http://www.cs.princeton.edu/~minlanyu/embed.tar.gz. [5] R. K. Ahuja, T. L. Magnanti, and J. B. Orlin. *Network*
- Flows: Theory, Algorithms, and Applications. Prentice Hall, 1993.[6] D. G. Andersen. Theoretical approaches to node
- [0] D. G. Andersen. Incoretical approaches to node assignment. Unpublished Manuscript, http: //www.cs.cmu.edu/~dga/papers/andersen-assign.ps, 2002.
- [7] T. Anderson, L. Peterson, S. Shenker, and J. Turner. Overcoming the Internet impasse through virtualization. *IEEE Computer Magazine*, 38(4):34–41, 2005.
- [8] B. Augustin, X. Cuvellier, B. Orgogozo, F. Viger, T. Friedman, M. Latapy, C. Magnien, and R. Teixeira. Avoiding traceroute anomalies with Paris traceroute. In *Proc. Internet Measurement Conference*, 2006.
- [9] I. Avramopoulos, D. Syrivelis, J. Rexford, and S. Lalis. Secure availability monitoring using stealth probes. Technical Report TR-769-06, Princeton University, 2006.

- [10] A. Bavier, N. Feamster, M. Huang, L. Peterson, and J. Rexford. In VINI veritas: Realistic and controlled network experimentation. In *Proc. ACM SIGCOMM*, September 2006.
- [11] N. G. Duffield, P. Goyal, A. Greenberg, P. Mishra, K. K. Ramakrishnan, and J. E. van der Merwe. Resource management with hoses: Point-to-cloud services for virtual private networks. *IEEE/ACM Trans. Networking*, 2002.
- [12] D. Eppstein. Finding the k shortest paths. In Proc. IEEE Symposium on Foundations of Computer Science, 1994.
- [13] J. Fan and M. Ammar. Dynamic topology configuration in service overlay networks: A study of reconfiguration policies. In *Proc. IEEE INFOCOM*, 2006.
- [14] N. Feamster, L. Gao, and J. Rexford. How to lease the Internet in your spare time. ACM Computer Communication Review, 37(1):61–64, 2007.
- [15] A. Feldmann, A. Greenberg, C. Lund, N. Reingold, and J. Rexford. NetScope: Traffic engineering for IP networks. *IEEE Network Magazine*, 14(2):11–19, March 2000.
- [16] A. Gupta, J. Kleinberg, A. Kumar, R. Rastogi, and B. Yener. Provisioning a virtual private network: A network design problem for multicommodity flow. In *Proc. ACM Symposium on Theory of Computing*, 2001.
- [17] M. Harchol-Balter and A. B. Downey. Exploiting process lifetime distributions for dynamic load balancing. ACM Transactions on Computer Systems, 15(3):253–285, 1997.
- [18] J. He and J. Rexford. Towards Internet-wide multipath routing. In *IEEE Network Magazine Special Issue on Scalability*, March 2008.
- [19] P. Key, L. Massoulie, and D. Towsley. Path selection and multipath congestion control. In *Proc. IEEE INFOCOM*, 2007.
- [20] S. Kirkpatrick, C. D. Gelatt, and M. P. Vecchi. Optimization by simulated annealing. *Science, Number* 4598, 13 May 1983, 220, 4598:671–680, 1983.
- [21] J. Kleinberg. Approximation algorithms for disjoint paths problems. PhD thesis, MIT, 1996.
- [22] S. G. Kolliopoulos and C. Stein. Improved approximation algorithms for unsplittable flow problems. In Proc. IEEE Symposium on Foundations of Computer Science, 1997.
- [23] J. Lu and J. Turner. Efficient mapping of virtual networks onto a shared substrate. Technical Report WUCSE-2006-35, Washington University, 2006.
- [24] M. Mitzenmacher. The power of two choices in randomized load balancing. *IEEE Transactions on Parallel and Distributed Systems*, 12(10):1094–1104, 2001.
- [25] S. Raghunath, K. K. Ramakrishnan, S. Kalyanaraman, and C. Chase. Measurement based characterization and provisioning of IP VPNs. In *Proc. Internet Measurement Conference*, 2004.
- [26] R. Ricci, C. Alfeld, and J. Lepreau. A solver for the network testbed mapping problem. ACM Computer Communication Review, 33(2):65–81, 2003.
- [27] J. S. Turner and D. E. Taylor. Diversifying the Internet. In Proc. IEEE GLOBECOM, 2005.
- [28] K. Webb, M. Hibler, R. Ricci, A. Clements, and J. Lepreau. Implementing the Emulab-Planetlab portal: Experience and lessons learned. In Workshop on Real, Large Distributed Systems (WORLDS), 2004.
- [29] T. Wood, P. Shenoy, A. Venkataramani, and M. Yousif. Black-box and gray-box strategies for virtual machine migration. In Proc. Networked Systems Design and Implementation, 2007.
- [30] E. W. Zegura, K. L. Calvert, and S. Bhattacharjee. How to model an internetwork. In *Proc. IEEE INFOCOM*, 1996.
- [31] Y. Zhu and M. Ammar. Algorithms for assigning substrate network resources to virtual network components. In *Proc. IEEE INFOCOM*, 2006.